VT850





KEY FEATURES

- Twelve mid-height AMC slots per 1U Carrier or six double width, mid-height AMC slots
- Cascade any number of 1U Carriers for expansion and management
- Management can run as Shelf/MCMC (MicroTCA Carrier Management Controller) or MCMC
- AMC.1, AMC.2 and AMC.3 compliant
- Fabric Expansion to other 1U chassis
- PCle Gen 2 Switch (ports 4 to 7)
- GbE Managed Layer Two (ports 0 and 1)
- Telco Alarm and Carrier Locator
- JTAG Switch Module (JSM) with front port access
- Telcom/GPS Clock on TCLKA, TCLKB, TCLKC and TCLKD and Fabric Clock on FCLK
- Redundant 1+1 Power supply
- Redundant Cooling Units (CU)
- Removable Power supply, Air Filter and Fan Trays
- IPMI 2.0 compliant
- RoHS compliant

The VT850 is a 1U μ TCA chassis that provides twelve mid-height AMC slots that can accept any AMC.1 (ports 4 to 7), AMC.2 (ports 0 and 1) and AMC.3 (ports 2 and 3 are routed to adjacent slots). It provides FLCK, TCLKA, TCLKB, TCLKC and TCLKD to each AMC.

The VT850 has redundant power supplies as well as redundant Cooling Units for high availability. The power supplies, Air Filter and Fan Trays are all hot swappable.

The chassis has a JTAG Switch Module (JSM) per μTCA specification. This provides transparent communication between the front JTAG port and the selected AMC device. It can operate up to 50MHz.

The VT850 runs VadaTech proven second generation Management software based on it's VT002 product. The shelf manager implements IPMI management, FRU management, and shelf environment management for power, thermal, E-keying, etc. The VT002 can run as the Shelf/MCMC or MCMC.



μTCA 1U Chassis with 12 AMC slots

SPECIFICATIONS

A collection of the collection					
Architecture					
		Height 1U			
Physical	Dimensions	Width: 19"			
		Depth 23.6" (600 mm)			
Туре	AMC Carrier	Twelve AMC.0 mid-height			
Standards					
AMC	Туре	AMC.1, AMC.2 and AMC.3			
PCle	Lanes	Each AMC slot may negotiate PCle x1, x2 or x4 lanes			
GbE	1000-BX	Two GbE SerDes per AMC			
Telco Clk	MLVDS	Per AMC.0 specifications for TCLKA,TCLKB, TCLKC and TCLKD			
Fabric Clk	HCSL	Per AMC.1 100 MHz HCSL			
Module Management	IPMI	IPMI Version 2.0			
Configuration					
Power	VT850	650/850W per supply AC or DC 396/796W			
		110-240VAC with frequency from 47-63Hz or DC -36V to -75V			
	Temperature	Operating Temperature: 0° to 55° C			
		Storage Temperature: -40° to +90° C			
Environmental	Vibration	0.5Gs RMS, 20-2000Hz random (Operating): 6Gs RMS (non-operating)			
	Shock	30Gs each axis			
	Relative Humidity	5 to 95 percent, non-condensing			
Conformal Coating		Humiseal 1A33 Polyurethane			
		Humiseal 1B31 Acrylic			
Other					
MTBF	MIL Spec 217-F@ TBD Hrs.				
Certifications	Designed to meet FCC, CE and UL certifications where applicable				
Standards	VadaTech is certified to both the ISO9001:2000 and AS9100B:2004 standards				
Compliance	RoHS and NEBS				
Warranty	Two (2) years				
	The VadaTech logo is a registered trademark of VadaTech, Inc. Other registered trademarks are the property of their				
Trademarks and Logos	respective owners. AdvancedTCA TM and the AdvancedMC TM logo are trademarks of the PCI Industrial Computers				
	Manufacturers Group. A	All rights reserved. Specification subject to change without notice.			

Table 1. Comparison chart between VadaTech 1U VT85x series

Model	Fabric Support on Ports 4-7	Fabric Support on Ports 8-11	No. of Power Module	Cooling	No. of AMC Mid-Height Slots
VT850	PCIe	None	2	Right to Left	12
VT851	PCle, SRIO, 10GbE	None	2	Right to Left	12
VT852	PCle, SRIO, 10GbE2	None	1	Right to Left	6
VT853	PCle, SRIO, 10GbE	None	1	Front to Back	6
VT854	PCle, SRIO, 10GbE	PCIe, SRIO, 10GbE	2	Right to Left	12

Email: info@vadatech.com • www.vadatech.com

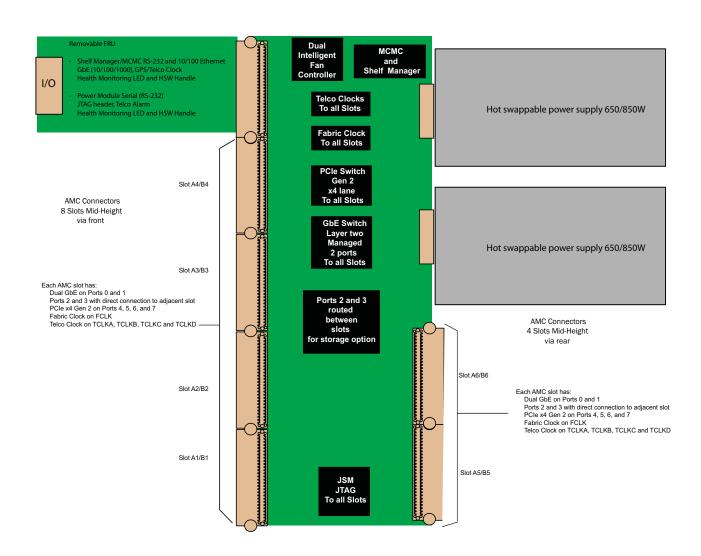


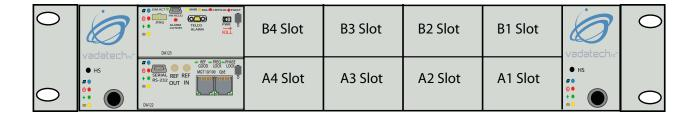
FIGURE 1. VT850 Functional Block Diagram

VadaTech can modify this product to meet special customer requirements without NRE (minimum order placement is required).

Front

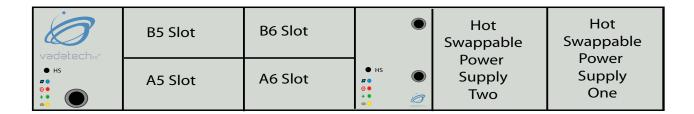
The VT850 front panel provides two I/O FRUs and eight AMC slots. The I/O interfaces with the chassis to provide out of band 10/100 Ethernet which interfaces to the Shelf Manager/MCMC directly, Serial interface (RS-232) to the Shelf Manger/MCMC, GbE link to the on board GbE Switch, Serial interface RS-232 to the power module, GPS/Telco clock, as well as provide status indication such as Telco Alarm, Health Monitoring LED, etc.

The front panel also has dual hot swappable Fan Tray.



Rear

The rear of the chassis consists of four AMC slots, dual hot swappable power supplies as well as dual Fan Tray which are hot swappable.



Air flow

The air flow is from right to left as well as pushing through the back. The Air filter is removable from the front.

Key Software Features

- Linux 2.6 embedded OS
- IPMI version 2.0
- Interface to Sensor Data Record repositories, System Event logs, FRU inventory storage devices
- Monitors temperature, voltage and current sensors
- Shelf cooling policy
- Shelf activation and power management
- Alarm controls
- Event notification and flexible alerting policies
- E-Keying
- CLI, SNMP, RMCP+, HTTP and HPI
- ❖ IPMI 1.5 compatibility
 - ♦ IPMI device global
 - Watchdog timer
 - Session management
 - Event management
 - PEF and alerting
 - Sensor device
 - FRU device access and update
 - SDR device access and update
 - SEL device access and management
 - LAN device configuration
- IPMI 2.0 extension
 - Enhanced encryption
 - ♦ Firmware firewall
 - ♦ Enhanced authentication

Carrier Manager Functions

- Cooling Management
- LED Controls
- AMC Management
 - Radial IPMB-L
 - ♦ Support for 12 AMCs
 - ♦ AMC Payload Control
 - Electronic Keying
- Power and Cooling Management

Shelf Manager Functions

- Sensor monitoring and alerting
 - Actively monitors local and remote temperature, voltage and current sensors on the shelf FRUs
 - Access to raw sensor readings
 - ♦ Logs all critical events reported by shelf FRUs
 - ♦ Events are processed using Platform Event Filtering (PEF)
 - Alerts using SNMP trap and PEF alert policy
 - Capability to reset major/minor alarms with timeout
 - ♦ Controls major/minor/critical alarm LEDs

Shelf manager interface

- ◆ Command Line Interface (CLI)
 - CLI connects to the Shelf Manager and the boards on the shelf
 - IPMI-based library of commands
 - Accessible via telnet, SSH or shelf serial port
 - Commands provide access to information such as the current state of the system, sensor values, events, health, fan speeds,
 FRU storage, etc.

♦ SNMP

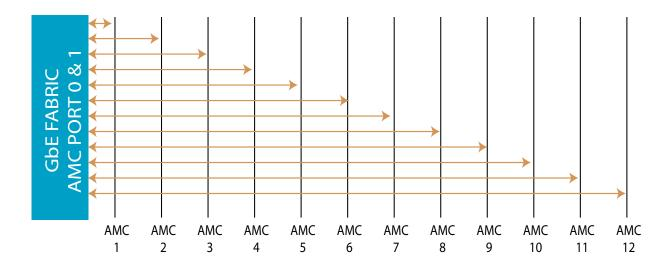
- Supports v1 and v3 of the Simple Network Management Protocol (SNMP)
- The Shelf Manager can support SNMP queries and send SNMP traps in either v1 or v3
- Provides custom Management Information Base (MIB) tree accessed using SNMP
- The MIB hierarchy is defined in a text file that describes the shelf and platform objects to be managed and can be used by a remote application such as an SNMP/MIB manager

▶ HPI

- Provides HPI interface to the shelf resources
- Access to resource tables to enable applications to discover, manage, and monitor the resources in the system:
 - Reset state management
 - + Power state management
 - Managed hot swap
 - + Alarm management
 - Management instruments associated with entities
 - + Event notifications
 - + Configuration
 - System and resource event logs

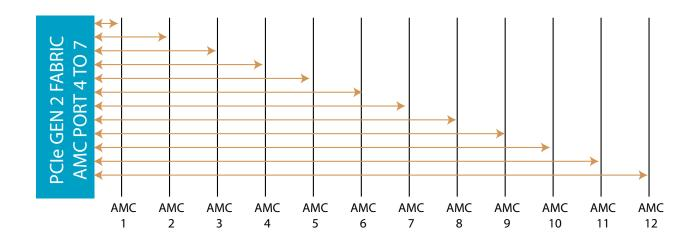
Ports 0 and 1

Port 0 and 1 of each AMC is routed to the on board GbE Fabric.



Ports 4 to 7

Ports 4 to 7 are routed to the PCle Gen2 switch Fabric.



Ports 2 and 3

The mid-plane routes ports 2 and 3 among the following slots:

Slot A1 Port 2 -- Slot B1 Port 2

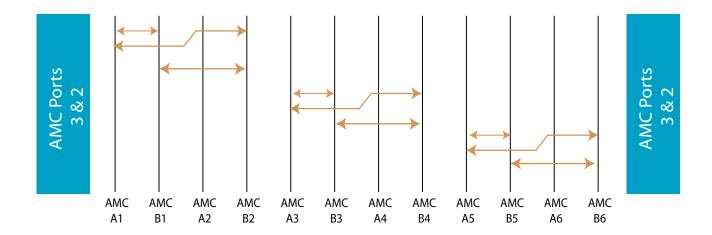
Slot A1 Port 3 --> Slot B2 Port 2 Slot B1 Port3 -> Slot B2 Port 3

Slot A3 Port 2 -> Slot B3 Port 2

Slot A3 Port 3 ---> Slot B4 Port 2 Slot B3 Port 3 --> Slot B4 Port 3

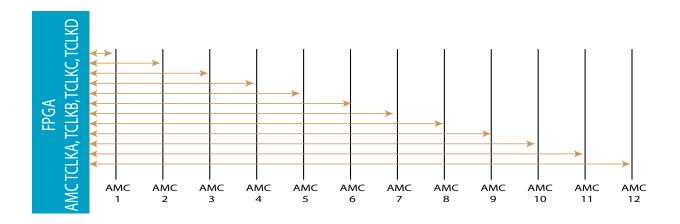
Slot A5 Port 2 --> Slot B5 Port 2

Slot A5 Port 3 -> Slot B6 Port 2 Slot B5 Port 3 -> Slot B6 Port 3



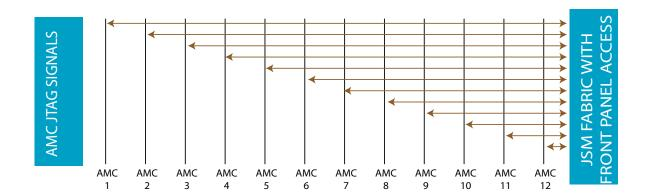
Clock Routing

Fabric clock (FCLK) is routed directly from the clock generator to each AMC. The AMC TCLKA, TCLKB, TCLKC and TCLKD are routed to an on board FPGA for clock routing and configuration.



AMC JTAG Signals

Each AMC slot JTAG is routed to the JSM Fabric. There is a front panel connector to interface with the JSM Fabric.



Managed Layer Two GbE

Layer Two GbE

The GbE layer two managed switch fabric routes GbE to each of the AMC slots. The GbE fabric has an interface to the on-board Carrier/Shelf manager. It also has a port routed to the front for uplink.

Key features:

- Configuration
 - ♦ Ethernet/IEEE 802.3 Packet size (64 bytes to 1522 bytes)
 - ♦ Jumbo packets up to 9216 bytes
- L2 Switching
 - Supports up to 8K MAC address
 - Line rate switching for all packet sizes
 - ♦ Independent VLAN learning
 - VLAN flooding for broadcast and DLF packets
 - Hardware-based address learning
 - Six CPU-managed learning (CML) modes per port
 - ♦ Hardware-and-software-based aging
 - ♦ Software insertion/deletion/lookups of the L2 table
 - Same port bridging supported
 - Station movement control

L2 Multicast

- 4K VLANs
- Protocol-based VLANs
- ♦ IEEE 802.1p
- ♦ IEEE 802.1Q
- Independent VLAN learning (IVL)
- ♦ Ingress filtering for IEEE 802.1Q VLAN security
- ♦ VLAN-based packet filtering
- ♦ MAC-based VLAN
- Source Port Filtering
 - Egress port block masks
 - Trunk group blocking masks
- Storm Control Per-Port:
 - Unknown unicast packet rate control
 - Broadcast packet rate control
 - Multicast packet rate control
- Spanning Tree:
 - ♦ IEEE 802.1D spanning tree protocol (single spanning tree per port)
 - ♦ IEEE 802.1s for multi spanning trees
 - ♦ IEEE 802.1w rapid spanning tree protocol-delete and/or replace per:
 - Port
 - VLAN
 - Port, per VLAN
 - Spanning tree protocol packets detected and sent to the CPU
- Double-Tagging:
 - Unqualified learning/forwarding
 - ♦ IEEE 802.1 Q-in-Q

Mirroring

- Ingress/egress mirroring support
- Mirror-to-port receives the unmodified packet for ingress mirroring
- ♦ Mirror-to-port receives the modified packet for egress mirroring

Content Aware Filter Processing

- Intelligent Protocol Aware processor with backward-compatible, byte-based classification option
- Parses up to 128 bytes per packet
- ► -512 ACL rules support
- Multiple matches and actions per packet
- ♦ ACL-based policing
- Ingress/egress port based filtering
- ♦ MAC destination address remarking
- Traffic class definition based on the filter
- Programmable meters allows policing of flows
- Metering granularity from 64 Kbps to 1Gbps
- Multiple look-ups per packet
- Metering support on ingress ports and CPU queues

QoS Features

- ♦ Four CoS queues per port
- Per-port, per CoS drop profiles
- Port level shaping
- Traffic shaping available on CPU queues
- Programmable priority to CoS queue mapping
- Provides two levels of drop precedence per queue
- Strict Priority (SP), Weighted Round Robin (WRR), and Deficit round Robin (DRR) mechanisms for shaped queue selection

DSCP

- DSCP-based prioritization
- Back pressure metering
- ♦ DSCP to IEEE 802.1p mapping

Port Security

- Per port blocking
- ♦ Supports IEEE 802.1x
- ♦ MAC address blocking

DoS Prevention

- ♦ Denial of Service detection/prevention
- Management Information Base
 - ♦ SMON MIB, IETF RFC 2613
 - ♦ RMON statistics group, IETF RFC 2819
 - ♦ SNMP interface group, IETF RFC 1213, 2836
 - ♦ Ethernet-like MIB, IETF RFC 1643
 - ♦ Ethernet MIB, IEEE 802.3u
 - ♦ Bridge MIB, IETF RFC 1493

Layer Three GbE

Please Contact VadaTech Sales for features and options.

Telcom, GPS and Fabric Clocks

The μ TCA specification defines a set of clocks for Telcom and non-Telcom applications. The VadaTech VT850 has the most sophisticated clocking distribution in the market to meet the most stringent requirements such as wireless infrastructure, high speed A/D, etc. The VT850 has three types of clocks defined:

- ❖ Telcom clock
- GPS clock
- Fabric clock

The VT850 has two SMA clock connectors on the front panel. One is used as an external reference clock and the second one is an output for expansion. This provides the most flexibility to the overall system architecture.

Telcom Clock T1/E1/SDH Stratum 3 Redundant System Clock Synchronizer

The SDH/PDH System Synchronizer contains a DPLL which provides timing and synchronization for SDH and T1/E1. The module generates SBI, ST-Bus and other TDM clock and framing signals that are phase locked to any of the AMC clocks, BITS via the front panel SMA connector or to the system master-clock. The reference clock is a Stratum-3 TCXO. The module monitors its references for frequency accuracy and stability and by maintaining tight phase alignment between the master-clock and slave-clock outputs even in the presence of high network jitter.

Key features:

- Synchronizes to clock-and-sync pair to maintain minimal phase skew between the master-clock and the redundant slave-clock
- ITU G.813 option 1, G.823 for 2048 kbit/s and G.824 for 1533kbit/s interfaces
- ❖ Telcordia GR-1244-Core stratum 3/4/4E
- ANSI T1.403 and ETSI ETS 300 011 for ISDN primary rate interface
- Accepts three input references and synchronized to any combination of 2 KHz, 8 KHz, 1.544 MHz, 2.048 MHz, 8.192 MHz, 16.384 MHz or 19.44 MHz inputs
- Provides a range of available clock outputs to the backplane and front panel connector: 1.544 MHz (DS1), 2.048 MHz (E1), 3.088 MHz, 16.384 MHz, and 19.44 MHz (SDH), and either 4.096 MHz and 8.192 MHz or 32.768 MHz and 65.536 MHz, and a choice of 6.312 MHz (DS2), 8.448 MHz (E2), 44.736 MHz (DS3) or 34.368 MHz (E3)
- Provides 5 styles of 8 KHz framing pulses and a 2 KHz multi-frame pulse
- Holdover frequency accuracy of 1x10⁻⁸
- Selectable loop filter 1.8 Hz, 3.6 Hz or 922 Hz
- Less than 24 psrms intrinsic jitter on the 19.44 MHz output clock, compliant with GR-253-CORE OC-3 and G.813 STM-1 specifications
- Less than 0.6 nspp intrinsic jitter on all output clocks and frame pulses
- Manual or Automatic hitless reference switching between any combination of valid input reference frequencies
- Provides Lock, Holdover and selectable Out of Range indication
- Front panel Reference Good and PLL Locked LED indicators

GPS Clock

The VT850 can take GPS 1 PPS in and create a 30.72MHz clock (Frequencies from 8MHz to 52MHz are available, default is 30.72MHz) which is phased aligned. The clock complies with Telcordia's GR-1244-Core for Stratum 3 applications which ensures precise network timing and synchronization. It can be utilized in wireless applications such as Worldwide Interoperability for Microwave Access (WiMAX). The module can output any of the available clocks via the front panel clock output at the customer's request.

If the GPS 1 PPS is lost the module will automatically enter a holdover mode to maintain timing.

Key features:

- 30.72MHz* frequency / phase-synchronized based on the GPS 1 PPS
- On board Stratum-3 TCVCXO
- Holdover in case of loss of signal from GPS
- Provides a buffered 1 PPS output (including during holdover)
- Front panel Reference Good, Frequency Locked, and Phase Locked LED indicators

Fabric Clock

The VT850 has the capability to provide Fabric clocks. The Fabric clocks are HCSL and run at 100MHz with a very low Jitter to meet the PCle Gen 2 specification.

Key features:

- 0.7V Current mode differential HCSL output
- Output frequency of 100MHZ
- RMS period Jitter 3 ps (maximum)
- Cycle-to-cycle jitter: 35 ps (maximum)
- Spread Spectrum capable for EMI reduction

Email: info@vadatech.com • www.vadatech.com

^{*}The 30.72MHz is the default configuration for WiMAX applications. Frequencies from 8MHz to 52MHz are available.

μTCA 1U Chassis with 12 AMC slots

ORDERING OPTIONS

VT850 - ABO - OEO - GHJ

A = Management Software

1 = MCMC

B = JSM

0 = None

1 = Included

2 = MCMC and Shelf Manager

E = Telcom/GPS Clock

- 0 = None
- 1 = Telcom TCXO**
- $2 = GPS TCVCXO^{**} 30.72MHz^{\dagger}$ $3 = GPS TCVCXO^{**} 10.00MHz^{\dagger}$
- 4 = Clock Distribution only
- 5 = Reserved

$G = Power supply^{\dagger\dagger}$

- 0 = 650W
- 1 = 1300W (2x650W)
- 2 = 850W
- 3 = 1700W (2x850)
- 4 = DC 36V to -75V (398W)
- 5 = DC 36V to -75V (2x398W)
- 6 = DC 36V to -75V (796W)
- 7 = DC 36V to -75V (2x796W)
- 8 = Reserved
- 9 = Reserved

H = Operating Temp

- 1 = Commercial
- 2 = Industrial

J = Conformal Coating

- 0 = None
- 1 = Humiseal 1A33 Polyurethane
- 2 = Humiseal 1B31 Acrylic



Back view of the VT850 with AC Power Supply



Document No_____ Date:. October 1, 2008 Pass 10

^{**}The Crystal Oscillator is Stratum-3; for lower cost solutions contact VadaTech Sales.

 $[\]dagger_{\text{Frequencies from 8MHz to 52MHz}}$ are available.

 $[\]label{thm:continuous} \begin{picture}(100,00) \put(0,0){\uparrow} \put(0,0){\downarrow} \put(0,0){$